EUROPHYSICS Letters


OFFPRINT

Vol. 69 • Number 2 • pp. 298–303

Life, death and preferential attachment

* * *

S. LEHMANN, A. D. JACKSON and B. LAUTRUP



Published under the scientific responsability of the $EUROPEAN\ PHYSICAL\ SOCIETY$

Incorporating JOURNAL DE PHYSIQUE LETTRES • LETTERE AL NUOVO CIMENTO



EUROPHYSICS LETTERS

Editor-in-Chief	Taking full advantage of the service on Internet, please choose the fastest connection:
Prof. Denis Jérome Lab. Physique des Solides - Université Paris 91405 Orsay - France jerome@lps.u-psud.fr	s-Sud http://www.edpsciences.org http://edpsciences.nao.ac.jp http://edpsciences-usa.org http://www.epletters.ch
Staff Editor: Yoanne Sobieski Europhysics Letters, European F	Physical Society, 6 rue des Frères Lumière, 68200 Mulhouse, France
Editorial Director: Angela Oleandri Production Editor: Paola Marangon	Director of publication: Jean-Marc Quilbé
Publishers: EDP Sciences S.A., France - S	ocietà Italiana di Fisica, Italy
Europhysics Letter was launched more than fifteen years ago by the European Physical Society, the Société Française de Physique, the Società Italiana di Fisica and the Institute of Physics (UK) and owned now by 17 National Physical Societies/Institutes. Europhysics Letters aims to publish short papers containing non-trivial new results, ideas, concepts, experimental methods, theoretical treatments, etc. which are of broad interest and importance to one or	
several sections of the physics community. Europhysics letters provides a platform for scientists from all over the world to offer their results to an international readership.	
Subscription 2005	
24 issues - Vol. 69-72 (6 issues per vol.) ISSN: 0295-5075 - ISSN electronic: 1286-4854 • France & EU 1 795 (VAT included) • Rest of the World 1 795 (without VAT) Payment: □ Check enclosed payable to EDP Sciences □ Please send me a pro forma invoice □ Credit card: □ Visa □ Mastercard □ American Express Valid until:	5 € Position:

Order through your subscription agencyor directly from EDP Sciences:17 av. du Hoggar • B.P. 112 • 91944 Les Ulis Cedex A • FranceTel. 33 (0)1 69 18 75 75 • Fax 33 (0)1 69 86 06 78 • subscribers@edpsciences.org

15 January 2005

Europhys. Lett., **69** (2), pp. 298–303 (2005) DOI: 10.1209/ep1/i2004-10331-2

Life, death and preferential attachment

S. LEHMANN¹, A. D. JACKSON² and B. LAUTRUP²

 ¹ Informatics and Mathematical Modeling, Technical University of Denmark Building 321 - DK-2800 Lyngby, Denmark
 ² The Niels Bohr Institute - Blegdamsvej 17, DK-2100 Copenhagen Ø, Denmark

received 17 September 2004; accepted 10 November 2004 published online 22 December 2004

PACS. 89.65.-s – Social and economic systems. PACS. 89.75.-k – Complex systems.

Abstract. – Scientific communities are characterized by strong stratification. The highly skewed frequency distribution of citations of published scientific papers suggests a relatively small number of active, cited papers embedded in a sea of inactive and uncited papers. We propose an analytically soluble model which allows for the death of nodes. This model provides an excellent description of the citation distributions for live and dead papers in the SPIRES database. Further, this model suggests a novel and general mechanism for the generation of power law distributions in networks whenever the fraction of active nodes is small.

That progress in science is driven by a few great contributions becomes disturbingly clear when one considers citation statistics. The vast majority of scientific papers is either completely unnoticed or minimally cited. In high-energy physics, 4% of all papers account for 50% of the citations, while 29% of all papers are not cited at all [1].

In a pioneering sociological work analyzing American high-energy physicists, Cole and Cole [2] connect this high degree of stratification in the scientific literature to what they call *cumulative advantage*. The concept underlying cumulative advantage was originally introduced by Merton [3] with the more striking name of the "Matthew Effect". Merton's simple observation was that success seems to breed success. A paper which has been cited many times is more likely to be cited again than one which is less cited, since "unto every one that hath shall be given, and he shall have abundance: but from him that hath not shall be taken away even that which he hath" [4] —hence the name.

Inspired by refs. [2, 3] and his own work on citation networks [5], de Solla Price recast Simon's [6] ideas on the mathematics leading to the power law distributions found in nature and society into the first mathematical model of a scale-free network [7]. Much later, the principles underlying Price's model were independently re-discovered by Barabási and Albert [8], who coined yet another name for the same effect, namely *preferential attachment*, and also firmly established the field of network theory as a branch of physics, cf. reviews in refs. [9–11]. Preferential attachment has since become a widely accepted explanation of the power law degree distributions in complex networks in general. The strength of the preferential attachment model in either incarnation is its simplicity, but this can also be its weakness. In particular, such models tend to assume that networks are homogeneous. When real-world networks can be shown to have identifiable and significant inhomogeneities, preferential attachment must be supplemented by appropriate additional ingredients.

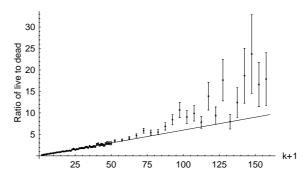


Fig. 1 – The ratio of live to dead papers. The solid straight line has been inserted to illustrate the linear relationship between the live and dead populations for low values of k. The error bars are calculated from the square roots of the citation counts.

For example, it is an empirical fact that the vast majority of nodes in citation networks "die" after a relatively short time and are never cited again. A relatively small population of papers remains alive and continues to accumulate citations many years after publication; this is the main conclusion in ref. [1]. The distinction between live and dead populations represents an important inhomogeneity in the citation data that is not considered in the simple preferential-attachment model. We do not suggest that the presence of death in citation networks diminishes the importance of preferential attachment; however, the distinctly different citation distributions observed for live and dead papers compel us to include the effects of the death of papers in our modeling efforts. It is the purpose of this paper to suggest one such extension of preferential attachment models.

Dead papers. – The work in this paper is based on data obtained from the SPIRES database of papers in high-energy physics. To be specific, the data used below is the network of all citable papers from the Theory subfield of SPIRES, ultimo October 2003. Filtering out all papers for which no information of publication time is available, we are left with a network of 275665 nodes (*i.e.*, papers). All citations to papers not in this network were removed, resulting in 3434175 edges (*i.e.*, citations).

Clearly, there is a variety of ways to define what is meant by a dead node in real data⁽¹⁾. We have tested several definitions, and our results are qualitatively independent of the specifics of the definition. We have chosen to define papers that have not been cited in 2003 to be dead. Having identified a population of dead papers, we have determined the citation distributions for live and dead papers. These distributions are shown in fig. 2(a) and indicate that the two distributions are significantly different. As suggested in the introduction, most (*i.e.*, approximately three-quarters) of the papers in SPIRES are dead. It is also a simple matter to determine the empirical ratio of live to dead papers as a function of the number of citations per paper k. Figure 1 displays this ratio in the range $1 \le k \le 150$. Over most of this range the data is described by a straight line. We note that the data for dead papers with high k-values is very sparse. Since only 0.15% of dead papers have more than 100 citations, statistics beyond this point are highly unreliable. Thus, plotting the ratio of live to dead papers gives a pessimistic representation of the data. The ratio of dead to live papers is described satisfactorily by the simple form b/(k+1) for all but the highest values of k, where this form overestimates the number of dead papers by a factor of two to three. In short, fig. 1

 $^(^{1})$ We recognize that there are examples of papers that receive new citations after a long dormant period. However, such cases are rare and do not affect the large-scale statistics.

implies that —to a fairly good approximation— the fraction of dead papers with k citations is proportional to 1/(k+1). We will make use of this fact in the next section to suggest an extension of the preferential attachment model which includes the effects of death.

Modeling death and preferential attachment. – Following the usual structure of preferential attachment models, we imagine that at every update a new paper makes m references to papers already in the network and then enters the network with k = 0 real citations and $k_0 = 1$ "ghost" citations. Since we have chosen to eliminate all references to papers not in SPIRES in constructing our data set, there is an obvious and rigorous sum rule that the average number of citations per paper is also m. The probability that a paper in the network will receive one of these references is assumed to be proportional to its current total of real and ghost citations. We can estimate when the effects of preferential attachment become important by regarding k_0 as a free parameter. Since we see no *a priori* reason why a paper with 2 citations should have a significant advantage in acquiring citations over a paper with 1 citation, we prefer to allow the data to decide. Thus, in our model, the probability that a paper with $k_0 > 0$. We can think of the displacement, k_0 , as offering a way to interpolate between full preferential attachment ($k_0 = 1$) and no preferential attachment ($k_0 \to \infty$), cf. [12].

More importantly, at every update each live paper in the network has some probability of dying. Guided by the SPIRES data, we assume that this probability is proportional to 1/(k + 1) for a paper with k real citations. Once dead, a paper can no longer receive new citations. In his 1976 paper, Price notes that cumulative advantage is only half the Matthew Effect, because although success is rewarded, there is no punishment for failure. In this sense, the model described here represents one implementation of the *full* Matthew Effect. Since the rate at which papers are killed is inversely proportional to the number of citations which they have, low cited papers have a much higher probability of paying the ultimate penalty.

The rate equation approach introduced in the context of networks by Krapivsky, Redner, and Leyvraz [13] can easily be modified to allow for death. We let L_k be the probability for finding a live paper with k citations and D_k be the probability of finding a dead paper with k citations. Each paper cites m other papers in the database. Papers are loaded into the database with in-degree k = 0. We arrive at the following rate equations:

$$L_{k} = m(\lambda_{k-1}L_{k-1} - \lambda_{k}L_{k}) - \eta_{k}L_{k} + \delta_{k,0}, \qquad (1)$$

$$D_k = \eta_k L_k \,, \tag{2}$$

where λ_k and η_k are rate constants. We define L_k to be equal to zero for k < 0 and since every paper has a finite number of citations, the probabilities L_k must become exactly zero for sufficiently large k. Thus, we can let all sums run from k = 0 to infinity. While the total citation distribution is, of course, given by $L_k + D_k$, we can also probe the live and dead distributions separately both theoretically and empirically. For any choice of λ_k and η_k , these equations trivially satisfy the normalization condition on the total distribution. However, the constraint that the mean number of references equals the mean number of citations, $\sum_k k(L_k + D_k) = m$, must be imposed by an overall scaling of the λ_k and η_k . Equation (2) shows that the coefficients, η_k , are simply the ratio of dead to live papers as a function of k. Given the empirical values of this ratio shown in fig. 1, our model corresponds to the case where

$$m\lambda_k = a(k+k_0)$$
 and $\eta_k = \frac{b}{k+1}$. (3)

Performing the recursion, we find

$$L_k = \frac{\Gamma(k+2)}{ak_1k_2} \frac{\Gamma(k+k_0)}{\Gamma(k_0)} \frac{\Gamma(1-k_1)}{\Gamma(k-k_1+1)} \frac{\Gamma(1-k_2)}{\Gamma(k-k_2+1)},$$
(4)

where k_1 and k_2 are the solutions to the quadratic equation

$$(a(k+k_0)+1)(k+1)+b=0$$
(5)

regarded as a function of k.

One general observation of some interest emerges in the limit $k_0 \to \infty$ in which preferential attachment is turned off. We obtain this limit by making the replacement $\alpha = ak_0$ in eq. (4) and then taking the limit $k_0 \to \infty$ for fixed α . A little work reveals that

$$L_k = \frac{1}{\alpha} \left(\frac{\alpha}{1+\alpha}\right)^{k+1} \frac{\left(\frac{b}{1+\alpha}\right)!(k+1)!}{\left(\frac{b}{1+\alpha}+k+1\right)!}.$$
(6)

The D_k are simply $bL_k/(k+1)$ as before. (Equation (6) can also be obtained by solving eqs. (1) and (2) with constant λ_k and $\eta_k = b/(k+1)$; the two approaches are equivalent.) When the death mechanism is eliminated by setting b = 0, the resulting distribution shows an exponential decrease which is to be expected given the assumed absence of preferential attachment.

In fact, the death of nodes offers an alternative mechanism for obtaining power laws. To see this, consider the limit $\alpha \to \infty$ and $b \to \infty$ with the ratio $r = b/(\alpha + 1) \approx b/\alpha$ fixed. In this limit it is tempting to replace the term $\alpha/(1+\alpha)$ by 1, which allows us to compute simple expressions for the fraction of dead papers f and the average number of citations of the live and dead papers, $m_{\rm L}$ and $m_{\rm D}$. (This approximation is appropriate when $r \ge 2$. When r < 2the neglected factor is essential for ensuring the convergence of $m_{\rm L}$ and/or $m_{\rm D}$.) The fraction of live papers is then

$$1 - f = \frac{1}{\alpha(r-1)},\tag{7}$$

and the average number of citations for the live papers and dead papers, respectively, is

$$m_{\rm L} = \frac{2}{r-2}$$
 and $m_{\rm D} = \frac{1}{r-1}$. (8)

The average number of citations for all papers is evidently m_D in the limit $\alpha \to \infty$ for which $f \to 1$. Most importantly, we see in this limit that

$$L_k \sim \frac{1}{k^r}$$
 and $D_k \sim \frac{b}{k^{r+1}}$ (9)

for k > r. Thus, we see that power law distributions for both live and dead papers emerge naturally in the limit where the fraction of dead papers f goes to 1. In this limit, a vanishing fraction of live papers swim in a sea of dead papers. Since such power laws are sometimes regarded as an indication of preferential attachment, it is useful to see a quite different way of obtaining them.

Death in the real world. – We now return to the full model and compare it to the data from SPIRES. If we assign all zero cited papers to the dead category, the mean number of citations is 34.1 for live papers, 4.5 for dead papers, and 12.5 for all papers. The fraction of live papers is 27.0%. By minimizing the squared fractional error, we can fit the live data with an rms error of only 21% using the forms of eqs. (4) and (5) with the parameters $k_0 = 65.6$,

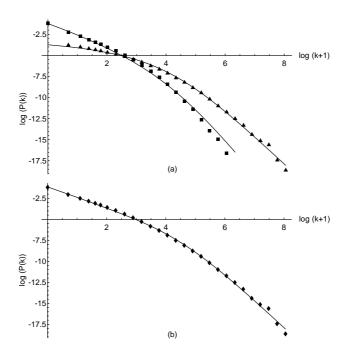


Fig. 2 - (a) Log-log plots of the distributions for live and dead papers. The triangles are the live data and the squares are the dead data. The solid lines are the fit. (b) A log-log plot of the distribution of all papers (live plus dead). The points are the data; the solid lines are the fit.

a = 0.436, and b = 12.4. Given that the data spans six orders of magnitude, the quality of this agreement is strikingly high. The results of the fits are displayed in fig. 2.

The fitted mean number of citations is 32.9 citations for live papers, 4.25 for dead papers, and 12.8 for all papers. According to the fit, 7.5% of all papers with 0 citations are, in fact, alive. Assigning this fraction of zero citation papers to the live data, we find mean citations of 31.5, 4.6, and 12.5 respectively. We also find that 29.2% of the papers in the model are live. This is in excellent agreement with the data. There is remarkably little strain in the fit. We can, for example, determine the model parameters a, b, and k_0 from the empirical values of $m_{\rm L}$, $m_{\rm D}$, and f. This leads to small changes in the model parameters and yields a description of comparable quality for the distributions. It is clear from fig. 2 that the present fit to the live distribution leads to some systematic errors in the description of the data of fig. 1 for large k, this comes as no surprise. This could obviously be remedied by a small modification of the η_k through the inclusion of a suitable k^2 -term in the denominator.

It is clear that the present simple model is capable of fitting the distributions of both live and dead papers with remarkable accuracy. We note that the best-fit value of the parameter $k_0 = 65.6$ suggests that a paper with k = 66 citations has a competitive advantage over a paper with no citations of a factor of 2 rather than the factor of 67 suggested by the simplest preferential attachment models.

Discussion and conclusions. – It is obvious that the death mechanism introduced here is essential if we wish to consider the empirical citation distributions of live and dead papers separately. It is less obvious that the death mechanism $(i.e., b \neq 0)$ is required to provide a good description of the total citation data. A similar fit to the citation distribution for all papers with the constraint b = 0 yields the parameters a = 0.528 and $k_0 = 13.22$ and gives an rms fractional error of 33.6%. Although there are some indications of systematic deviations in the resulting fit, its overall quality remains high in spite of the fact that this constrained fit ignores important correlations present in the data set. This result illustrates the familiar fact that more detailed modeling is not necessarily required to fit global network distributions even if important empirical correlations are neglected in the process. It also reminds us of the equally familiar corollary that even a high-quality fit to global network distributions cannot safely be regarded as an indication of the absence of additional correlations in the data. The most significant difference between the model parameters obtained with and without the death mechanism is the value of k_0 , which changes by a factor of 5 from 65.6 to 13.2. We have an intuitive preference for the larger value. (We believe that preferential attachment will play an important role when a paper is sufficiently visible that authors feel entitled to cite it without reading it and that $k_0 \approx 65$ represents a reasonable threshold of visibility.) It is clear, independent of such subjective preferences, that it is dangerous to assign physical significance to even the most physically motivated parameters if a network contains unidentified correlations or if known correlations are neglected in the modeling process. Specifically, it is difficult to draw firm conclusions regarding the onset of preferential attachment if the death mechanism is not included.

We have identified significant differences between the citation distributions of live and dead papers in the SPIRES data, and we have constructed a model including both modified preferential attachment and the death of nodes that is quantitatively successful in describing these differences. We have further seen that the death mechanism can provide an alternate mechanism for producing power law distributions when the fraction of live nodes is small. Since many networks involve a small fraction of active nodes, this mechanism may be of more general utility. However, the numerical success of the present model does not indicate the absence of additional correlations in the SPIRES data. In fact, we know that such correlations exist. Consider the conditional probability, $P(k|\bar{m})$, that a paper written by an author with a lifetime average of \bar{m} citations per paper will receive k citations. The general interest in citation data is based on the widespread intuitive belief that $P(k|\bar{m})$ is a sensitive function of \bar{m} . This belief is supported by the SPIRES data and will be treated in a subsequent publication.

* * *

Our grateful thanks to T. C. BROOKS at SPIRES without whose swift replies and thoughtful help we would have lacked all of the data!

REFERENCES

- [1] LEHMANN S., JACKSON A. D. and LAUTRUP B. E., Phys. Rev. E, 68 (2003) 026113.
- [2] COLE J. R. and COLE S., Social Stratification in Science (The University of Chicago Press, London, Chicago) 1973.
- [3] MERTON R. K., Science, **159** (1968) 56.
- [4] MATTHEW, XXV, 29 (The Holy Bible, King James version).
- [5] DEREK DE SOLLA PRICE, *Science*, **149** (1965) 510.
- [6] SIMON H. A., Models of Man (Wiley, New York) 1957.
- [7] DE SOLLA PRICE DEREK, J. Am. Soc. Information Sci., 27 (1976) 292.
- [8] BARABÁSI A.-L. and ALBERT R., Science, 286 (1999) 509.
- [9] NEWMAN M. E. J., SIAM Rev., 45 (2003) 167.
- [10] DOROGOVTSEV S. N. and MENDES J. F. F., Adv. Phys., 51 (2002) 1079.
- [11] ALBERT R. and BARABÁSI A.-L., Rev. Mod. Phys., 74 (2002) 47.
- [12] KRAPIVSKY P. L. and REDNER S., Phys. Rev. E, 63 (2001) 066123.
- [13] KRAPIVSKY P. L., REDNER S. and LEYVRAZ F., Phys. Rev. Lett., 85 (2000) 4629.